

Features

- Custom polyurethane or ETFE cable lengths
- ◆ Welded 316SS or titanium body
- ◆ Custom level ranges up to 115 ft. (35 m) H₂O
- ◆ PTFE coasted elastomeric diaphragm
- ◆ Optional lifetime lightning protection
- Available molded cable seal

Applications

- ◆ Lift stations
- ◆ Wastewater
- ◆ Slurry Tanks
- ◆ Pump control

KPSI 705

- Non-fouling submersible level transducer
- Non-Clogging PTFE coated elastomeric diaphragm
- ◆ ±0.25% FS static accuracy
- Two year warranty

The KPSI 705 is a submersible hydrostatic level transducer specifically designed to meet the adverse environments encountered in wastewater applications. This suitably-sized transducer features a wide sensing area comprised of a PTFE coated elastomeric diaphragm for reliable operation in highly viscous or slurry environments.

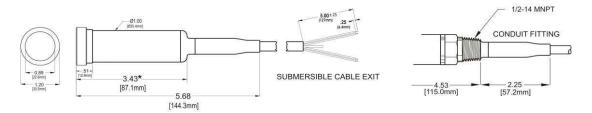
All KPSI Transducers utilize a highly accurate pressure sensor assembly. The assembly is integrated with supporting electronics in a durable waterproof housing constructed of 316 stainless steel or titanium. The attached polyurethane or ETFE electrical cable are custom manufactured to specifications and includes para-aramid synthetic fiber members to prevent errors due to cable elongation, and a unique water block feature that self-seals in the event of accidental cuts to the cable. Each vented reference transducer is shipped with our latest SuperDry Vent Filter that prevents moisture from entering the vent tube for at least one year without maintenance, even in the most humid environment.

Specifications

PARAMETER		COMMENT
LEVEL RANGES		
Full Scale Level Ranges (intermediate level ranges are available)	6 thru 115 ft. H ₂ O (2 thru 35 m H ₂ O) 10 thru 115 ft. H ₂ O (3 thru 35 m H ₂ O)	Vented Gage Reference Sealed Gage Reference
Proof Pressure	1.5 x FS	
Burst Pressure	2.0 x FS	
STATIC PERFORMANCE		
Static Accuracy (Combined effects of non-linearity, hysteresis and repeatability, best fit straight line method)	±0.25% FSO	BFSL method
Resolution	+0.0001% FS	

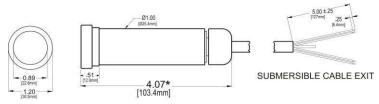
ENVIRONMENTAL		
Wetted Materials	316 SS or Titanium; FKM; PTFE; Polyurethane or ETFE	
Compensated Temp Range	0 to 50°C	
Thermal Error		Worse case for level ranges > 23' (7 m) H ₂ O
(maximum allowable deviation from the Best Fit Straight Line due to a change in temperature)	±0.10% FSO/ºC	prorated for level ranges <=23' (7 m) H ₂ O
Operating Temp Range	-20 to 60 °C	When attached to polyurethane cable
Protection Rating	IP 68, NEMA 6P	
ELECTRICAL		
Excitation	9-28 V – VDC output	0-5 V, 0-2.5 V, 0-4 V
	9-28 V – mA output	4-20
	15-28 V – VDC output	0-10 V
land of Command	10-28 V – VDC output 20 mA max.	1.5-7.5 V
Input Current	3.5 mA max.	For mA output For VDC output
Output	4-20 mA, 0-5 VDC, 0-2.5 VDC,	1 of 100 output
Output	0-4 VDC, 0-10 VDC, 1.5-7.5 VDC	
Zero Offset	Rezero after installation for optimum	
	accuracy. Span is not affected	
	(See application note on website)	
Output Impedance	See loop diagram for mA output	
Insulation Decision	20 ohm for VDC output	
Insulation Resistance	100 mega ohm at 50 VDC	
Circuit Protection	Polarity, surge/shorted output	
CERTIFICATIONS	05 "	EN 01000 1 0010 L01000 0 0 0010
	CE compliant	EN 61326-1:2013 and 61326-2-3:2013
	UL, CUL and FM	Class I, II, III, Div. 1, Groups A,B,C,D,E,F&G
	WEEE/RoHS	Waste from Electrical and Electronic Equipment (WEEE) and Restrictions on the use of Hazardous Substances (RoHS)
PHYSICAL		
Approximate Weight	0.5 lbs. (227 g) transducer 0.05 lbs./ft. (79 g/m) cable	
Cable Jacket Material	Polyurethane (Standard)	
Cable backet material	ETFE (Optional)	
Cable Pull Strength	200 lbs. (90 kg)	
Cable Number of Conductors	4	
Cable Conductor Size	22 AWG	
Cable Seal	Molded Polyurethane FKM Gland	For polyurethane cable For ETFE cable
TEMPERATURE OUTPUT OPTION		
Temperature Range	-20 to 60°C	Available for 4-20 mA output versions only
Output Signal	4-20 mA	
Temperature Measurement		± 1°C with single point calibration
Accuracy	±4°C	± i o with single point calibration
LIGHTNING PROTECTION (Power su	pply needs to be limited to 150mA to avoid lock	up of the gas tube after a suppression event)
Life Expectancy	>1,000 operations	
Peak Clamping Voltage	36 volts	
Response Time	<10 nsecs	

Dimensions



*ADD 1.95" FOR LIGHTNING PROTECTION OPTION

Molded Cable Seal Configuration for Polyurethane Cable

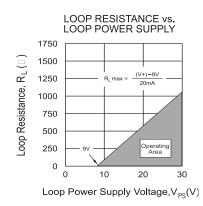


*ADD 1.95" FOR LIGHTNING PROTECTION OPTION

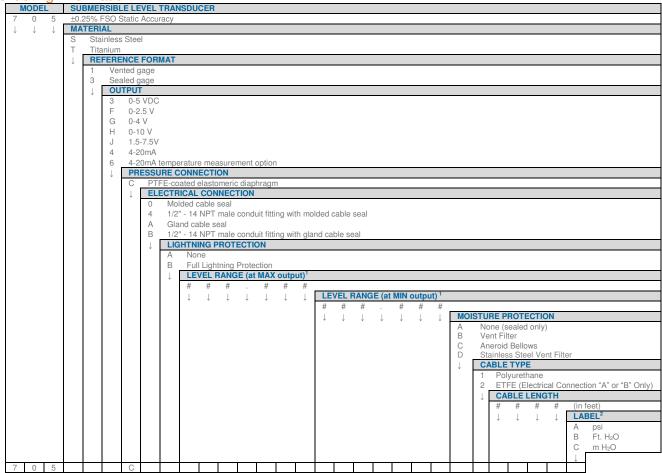
Gland Cable Seal Configuration for ETFE Cable

Electrical Termination / Loop Resistance

ELECTRICAL TERMINATION				
22AWG CONDUCTORS IN A SHIELDED CABLE WITH VENT TUBE				
4-20 mA	RED BLACK	+ EXCITATION - EXCITATION		
0-5 VDC	RED BLACK WHITE	+ EXCITATION - EXCITATION + SIGNAL		
ALL	DRAIN WIRE	SHIELD		



Ordering Information



The part number requires two level range limits, corresponding to the maximum and minimum analog outputs of the transducer, to be specified in **pounds per square inch (psi)** to three decimal places. The lower level range is typically 000.000 unless otherwise required. For reverse output requirements, enter the lower level range for the maximum output signal and the upper range for the minimum output. Use the following conversion factors: Ft. H₂O / 2.3073 = psi // m H₂O / 0.703265 = psi Examples: 10 ft. H₂O / 2.3073 = 4.334 psi (Enter 004.334 in the part number), 10 m H₂O / 0.703265 = 14.219 psi (Enter 014.219 in the part number) For sealed gage reference add local atmosphere when converting to psi. Contact PSI for assistance. Example: 10 ft. H₂O / 2.3073 + 14.7 = 19.034 psi (Enter 019.034 in the part number) Units of measure on standard MEAS label. Contact Measurement Specialties if private labeling is required.